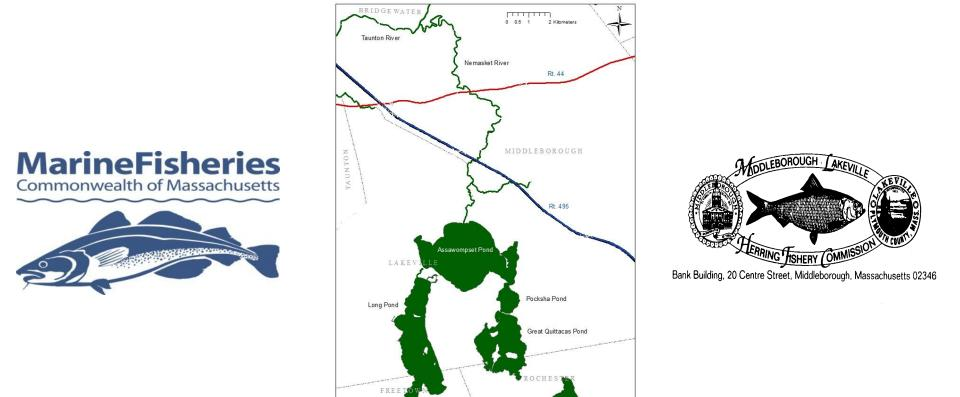
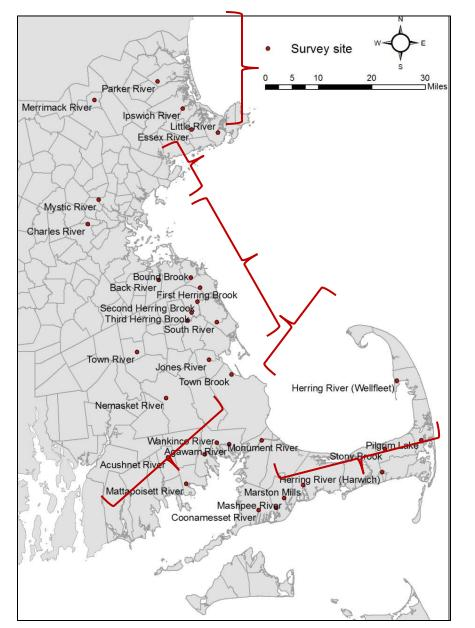
### Nemasket River Sustainable Fishery Management Plan for River Herring



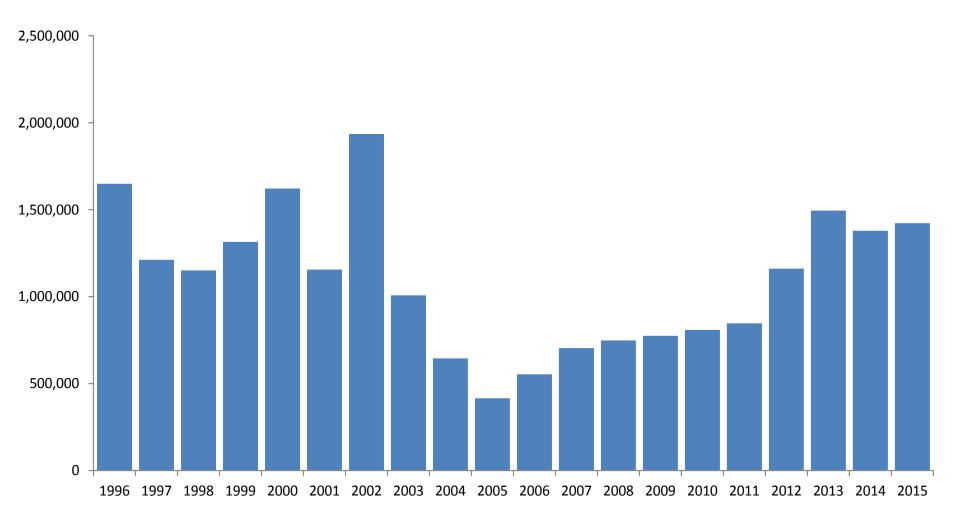
Presented to the ASMFC Shad and River Herring Board Bar Harbor, ME, October 25, 2016

### **River Herring Monitoring in Massachusetts**



- ~80 herring runs in MA
- 33 runs with counting
- 14 with 'census' level quality
- 8 runs with biological sampling

# Massachusetts River Herring 20-year count index



#### **Nemasket River Herring Fishery**

- Historic and cultural importance
- Largest area of spawning and nursery habitat in a coastal watershed in MA
- Stewardship of Herring Fishery Commission
- Annual Herring Run Festival
- 21 year run count data series





## Nemasket River Sustainable Fishery Plan

**Sustainability Measure** – ongoing spawning run visual count

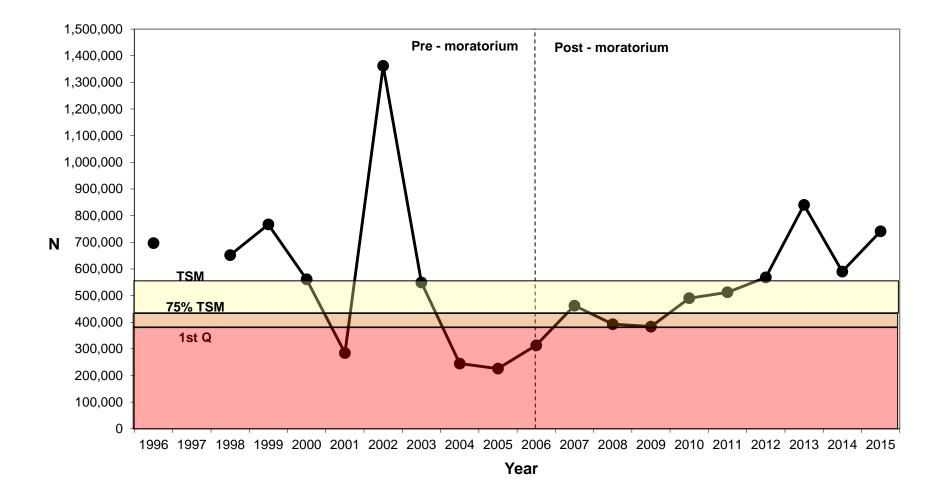
Sustainability Target – harvest 10% of Time Series Mean (TSM)

**Primary Action Threshold** – 25<sup>th</sup> percentile of run count time series

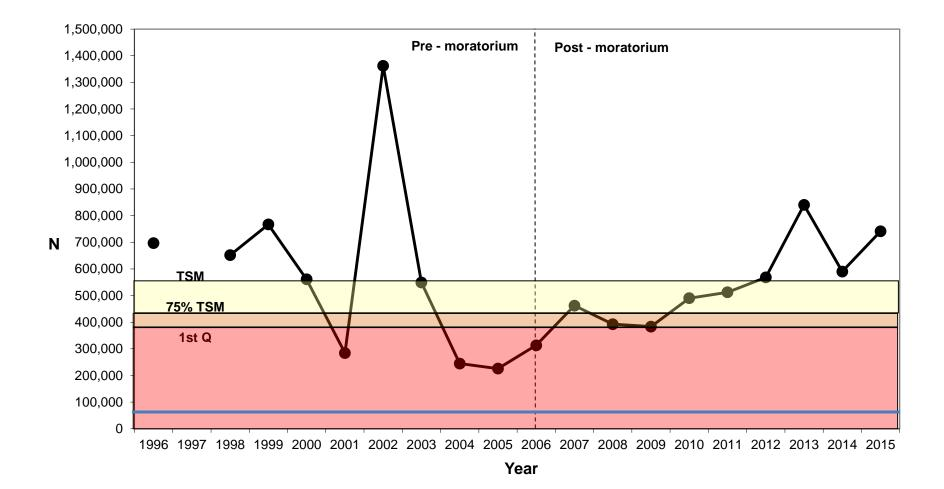
- Reduce harvest to 5% of TSM with 2 consecutive years below threshold

- Close fishery with 3 consecutive years below threshold

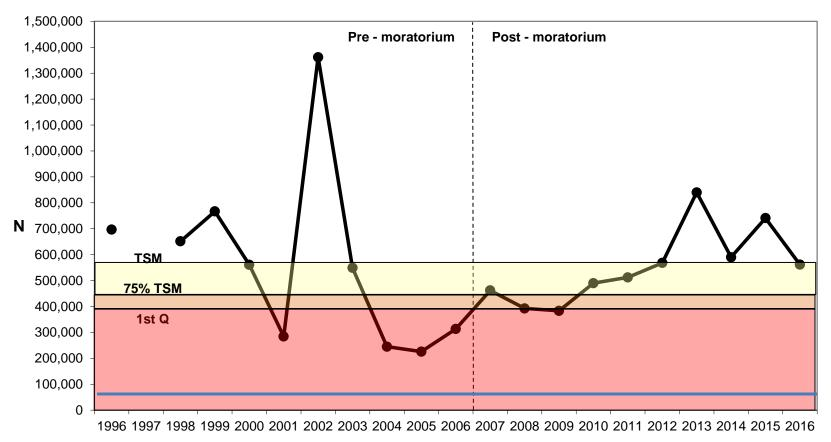
#### Nemasket River Herring Count: 1996-2015



#### Nemasket River Herring Count: 1996-2015



### Nemasket River Herring Count: 1996-2016



### Nemasket River Harvest Management

**Pre-Ban Management:** open entire run for 4 days/week, 48 fish per permit /week, unlimited resident permits and 200-300 non-resident permits

**Proposed Management**: (10% of TSM = 55,967 fish)

Harvest Permits - unlimited for residents of Middleborough and Lakeville and 250 non-residents

**Season** - 5 week season (3 open days per week)

Bag Limit - 20 fish per permit / week

**Daily Catch Card** - unique catch card required for possession

# **Expected Harvest**

- Season & weekly limit/permit: 5 \* 20 = 100 fish per permit holder for the season
- Expected permits: 900 (residents & non-residents)
- Maximum harvest under this scenario= 90,000 fish
- Assumed harvest rate of 50% of maximum potential harvest = 45,000 fish
- 10% of TSM = 55,967 fish

### Technical Committee Review / Recommendation

#### October 2, 2016 conference call:

The reviewed SFMP offered 3 harvest management options that gave the Herring Commission a range of approaches for managing the fishery

The TC discussed the merits of the harvest options and requested a revised harvest management option that combined features of the 3 options to provide a conservative approach to avoid overharvest of the sustainability target

The TC approved the SFMP with the revised management option